Welcome to the OPQC Webinar Series: <u>Human Milk for Late Preterm Infants: Current State</u> <u>of Practice, Barriers and Effective Interventions</u>

- Thank you for joining; our webinar will start shortly!
- In the mean time; please sign in the chat box the names of all webinar participants and email address and full name of hospital or organization affiliation.

	File View Help	LOUX			
	🖃 Audo				
	<ul> <li>○ Telephone</li> <li>○ Mic &amp; Speakers (lest)</li> </ul>				
	& MUTED 4950000000				
	Questions	3			
Hard		*			
1		-			
	(Enter a question for staft)	10			
		Send			
	Webinar No.	701 			
	GoToWeb	xinar			



## **Muting and Recording**

 Use the MUTE button on your phone or you can use \*6 to place the call on MUTE and \*6 to come off of MUTE

- We will mute all lines and begin recording when the presentation begins
- During Q&A we will unmute lines



Human Milk for Late Preterm Infants: Current State of Practice, Barriers and Effective Interventions

#### May 20, 2015 & May 26, 2015

Laurel Moyer, MD Pat Heinrich, RN, MSN, CLEC Facilitator: Cole Jackson



#### **CME** Requirements for Internet-based Activities

Policy on Privacy and Confidentiality: I understand and agree that I will maintain the confidentiality of all information that is made available as a result of my attendance to this webinar. This means that I may not provide or otherwise share any of this information with any individual or entity other than my staff or the OPQC and then only in a meeting setting and as permitted by the OPQC standards or applicable state or federal law. If I am unsure as to whether certain information may or should be disclosed, I will contact a representative of the OPQC prior to making any disclosure.

All materials used in the presentation are owned and copyrighted by OPQC.

#### OPQC Continuing Education Program for Level 1 Hospitals in Ohio:

Human Milk for Late Preterm Infants: Current State of Practice, Barriers and Effective Interventions

#### **Presenters:**

Laurel Moyer, MD Pat Heinrich, RN, MSN, CLEC

**Facilitator: Cole Jackson** 



**Disclosure:** Financial disclosure information (planning committee and presenters): Planning committee members/faculty were determined to have no conflicts of interest pertaining to this activity.

#### **Commercial Support**

#### **Commercial support received: None**

If at any time during this activity you feel that there has been commercial or promotional bias, please indicate on the online evaluation.

#### **Continuing Education**

#### CME:

Cincinnati Children's Hospital Medical Center is accredited by the Accreditation Council for Continuing Medical Education to provide continuing medical education for physicians.

The Cincinnati Children's designates this live activity for a maximum of 1.0 AMA PRA Category 1 Credit(s)<sup>TM</sup>. Physicians should claim only the credit commensurate with the extent of their participation in the activity



#### **Objectives:**

- Describe the current state of human milk feeding practices in the United States.
- Describe pathophysiology and specific challenges faced when providing human milk and breastfeeding the late preterm infant.
- Asses usefulness of information presented and provide opportunity to edit Session 2 if needed.

Hardware/Software Requirements:

Compatible with Mac and Window users and common web browsers. High-speed access recommended though not required (responsiveness may be noticeably slower using dial-up connection).

Adobe Flash Player 9.x is required and Speakers/headphones required to listen to audio

#### **Provider Contact Information:**

If you should have any questions about the content of the meeting, please contact info@opqc.net If you should have any questions regarding CME credit, please contact the CME office at <u>cme@cchmc.org</u>.



#### **Introduction to Faculty**

#### **Dr. Laurel Moyer**





#### Pat Heinrich, RN, MSN, CLEC



#### Agenda Session One: May 20, 2015 & May 26, 2015

<u>Topic</u>	<b>Objective</b>	<u>Content</u>	<u>Time</u>	Presenter
Welcome, Attendance, Introductions and Agenda Review			5 min	Facilitator: Cole Jackson
Current state	Describe the current state of human milk feeding practices in the United States	<ol> <li>Review of CDC 2013 Report Card</li> <li>Healthy People 2020</li> <li>1-2 question poll re: state at participating hospitals</li> <li>Baby Friendly initiative</li> <li>AWONN and ACOG position statements</li> </ol>	10 min	Pat Heinrich, RN, MSN
Late preterm infant: Unique needs and challenges in caring for this population	Describe pathophysiology and specific challenges faced when providing human milk and breastfeeding the late preterm infant	<ol> <li>Physical immaturity of newborn systems</li> <li>Delivery room care</li> <li>Thermoregulation</li> <li>Hypoglycemia</li> <li>Hyperbilirubinemia</li> <li>Rooming In</li> </ol>	30min	Dr. Laurel Moyer and invited team sharing
Q and A			10 min	All
Evaluation and Wrap up	Asses usefulness of information presented and provide opportunity to edit Session 2 if needed	<ol> <li>Evaluation poll</li> <li>Introduce OPQC.net: Accessing resources used in this webinar</li> </ol>	5 min	Cole Jackson

Ohio Collaborative

### **Objectives For Today**

- 1. Describe the current state of human milk feeding practices in the United States.
- 2. Describe pathophysiology and specific challenges faced when providing human milk and breastfeeding the late preterm infant.
- 3. Asses usefulness of information presented and provide opportunity to edit Session 2 if needed.



# Poll #1

- Has your hospital identified human milk/breastfeeding as an improvement priority?
  - a) Yes focused on "well" infants (breastfeeding)
  - b) Yes focused on NICU infants (human milk feeding)
  - c) Both a) & b)
  - d) No
  - e) I don't know



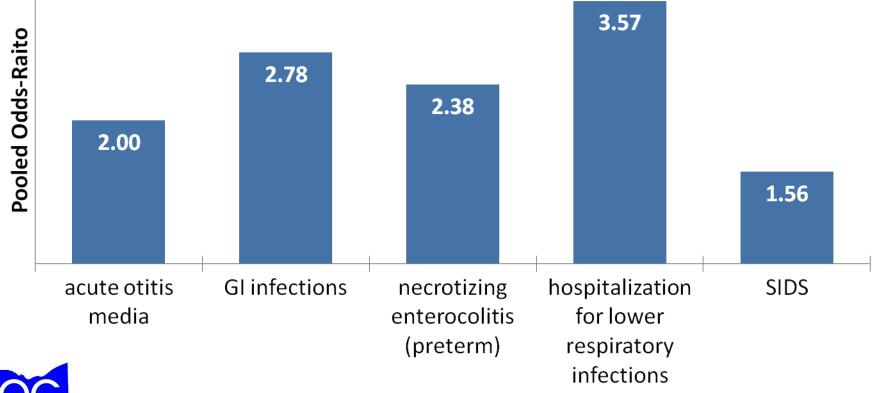


### CURRENT STATE OF BREASTFEEDING IN THE US

Pat Heinrich

#### **Breastfeeding: Important for babies**

Babies who are not breastfed have higher risk of minor and major health problems.

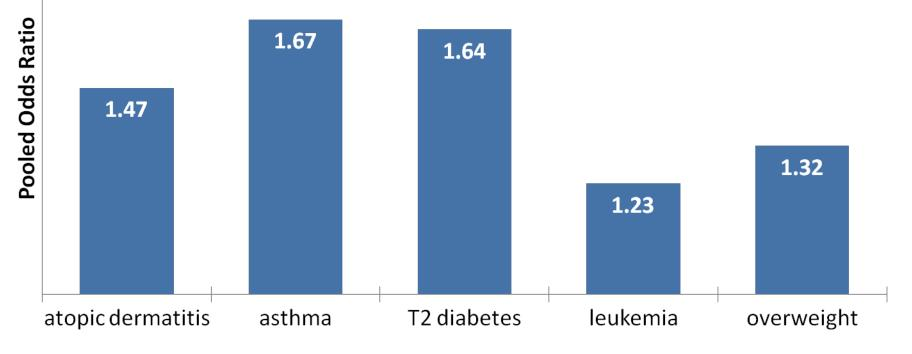


Ohio Perinatal Quality Collaborative

Source: AHRQ, 2007

#### **Breastfeeding: Important for children**

Children who were never breastfed (or breastfed less) have higher risk of long-term health problems.





Source: AHRQ, 2007

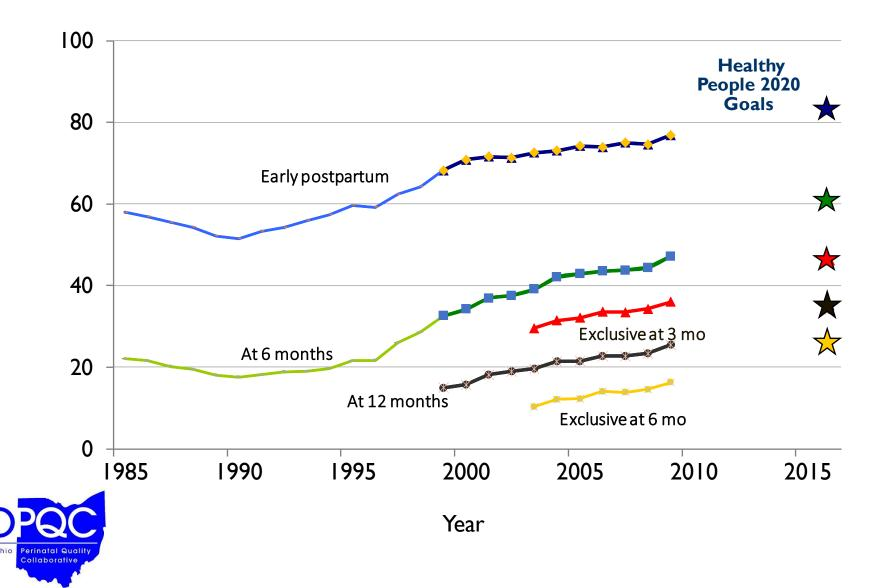
#### **Breastfeeding is a National Priority**

- Healthy People 2020
- National Prevention Strategy
- White House Task Force on Childhood Obesity
- IOM Early Childhood Obesity Prevention Policies
- IOM Accelerating Progress in Obesity Prevention
- Bipartisan Policy Center: Lots to Lose: How America's Health and Obesity Crisis Threatens our Economic Future
- The Surgeon General's Call to Action to Support Breastfeeding
- AAP Breastfeeding and the Use of Human Milk
- Affordable Care Act

#### **Everyone Agrees-Human Milk is Best**

- The American Academy of Pediatrics Position Statement clearly articulates that breastfeeding and the use of human milk are a public health issue, not a lifestyle choice (American Academy of Pediatrics, 2012)
- The Surgeon General's Call to Action to Support Breastfeeding details specific actions needed to improve breastfeeding outcomes and the health of our nation (U.S. Department of Health and Human Services, 2011)
- USBC has addressed the need for increased health professional education through their development of core competencies as outlined in Core Competencies in Breastfeeding Care and Services for All Health Professionals
   CUSBC, n.d.)

#### US breastfeeding rates, 1985-2009



# Improving - but mothers still do not breastfeed as long as they intend

	2012	2014
Intent to breastfeed	80%	
Start breastfeeding	77%	79%
Exclusive breastfeeding at 6 months	16%	18.8%
Do not breastfeed as long as planned	60%	
Reasons		
problems with latch		
problems with milk flow		
poor weight gain		
⊳ pain		

#### Sources:

Infant Feeding Practices Study II and National Immunization Survey, 2012 Centers for Disease Control and Prevention [CDC], 2014).



#### **Major CDC Initiatives on Breastfeeding**

eding Report Card — United States,

- Monitoring of rates (NIS, PedNSS, PRAMS, etc.)
- Breastfeeding Report Card
- CDC Guide to Breastfeeding Interventions
- CDC Survey of Maternity Practices in Infar Nutrition and Care (mPINC)
- Infant Feeding Practices Study II
- Surgeon General's Call to Action to Support Breastfeeding
- Federal Interagency Breastfeeding Workgroup



#### "Baby-Friendly USA, Inc. (BFUSA) and the Baby-Friendly Hospital

**Initiative (BFHI)** in the US is predicated on the fact that human milk fed through the mother's own breast is the normal way for human infants to be nourished."

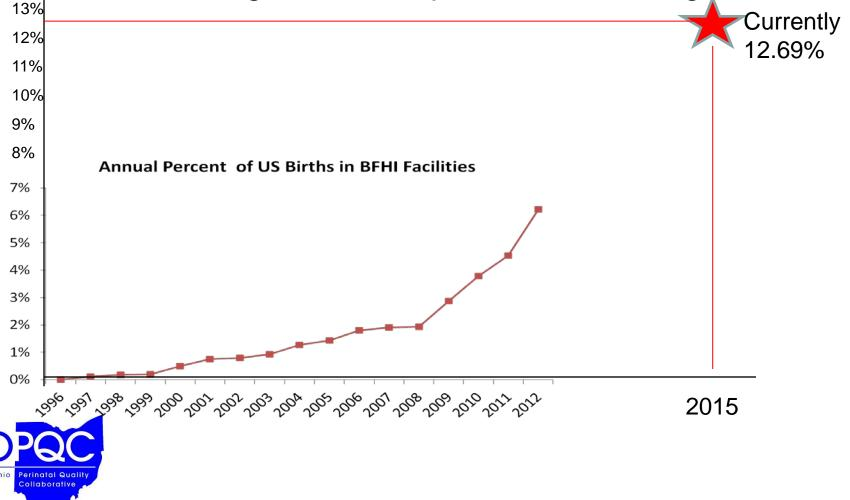
#### **Baby Friendly USA 10 Steps**

- 1. Have a written breastfeeding policy that is routinely communicated to all health care staff.
- 2. Train all health care staff in the skills necessary to implement this policy.
- 3. Inform all pregnant women about the benefits and management of breastfeeding.
- 4. Help mothers initiate breastfeeding within one hour of birth.
- 5. Show mothers how to breastfeed and how to maintain lactation, even if they are separated from their infants.
- 6. Give infants no food or drink other than breast-milk, unless medically indicated.
- 7. Practice rooming in allow mothers and infants to remain together 24 hours a day.
- 8. Encourage breastfeeding on demand.
- 9. Give no pacifiers or artificial nipples to breastfeeding infants.

10. Foster the establishment of breastfeeding support groups and refer mothers to them on discharge from the hospital or birth center.

#### Current State: Number of US Births in BFHI Facilities

260 U.S. hospitals and birthing centers in 46 states & D of C designated 9 hospitals in Ohio designated



#### **BFUSA Designated Hospitals in OHIO**

- 1. East Ohio Regional Hospital, Martins Ferry (09/14)
- 2. Fairview Hospital Cleveland, Cleveland (11/12)
- 3. Hillcrest Hospital/Cleveland Clinic, Mayfield Heights (9/12)
- 4. Lakewood Hospital, Lakewood (03/12)
- 5. Mercy Hospital Anderson, Cincinnati (09/03) Re-Designated 2013-2018
- 6. Mercy Hospital Fairfield, Fairfield (09/03) Re-Designated 2013-2018
- 7. Southview Hospital, Dayton (09/08) Re-Designated 2013-2018

Invited on our call today to share their recent experiences teams from:

- 8. University Hospitals MacDonald Women's Hospital, Cleveland (12/14)
- 9. University of Cincinnati Medical Center, Cincinnati, OH (12/14)



# **Poll #2**

- How do you care for late preterm infants in your hospital?
  - Protocols are the same for these infants as full term healthy infants
  - b) LPT infants are routinely admitted to our NICU or SCN where they remain until stable
  - c) Either a) or b) it depends on their condition and individual needs
  - d) We don't have specific policy/protocol for LPT infants
  - e) I don't know



Dr. Laurel Moyer

### BREASTFEEDING THE LPT INFANT

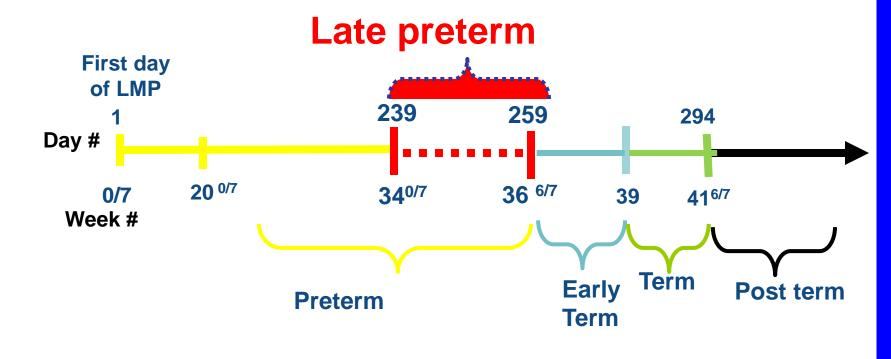


# Late Preterm Infants (LPT) are NOT "Near Term"

- LPT born at a gestational age between 34<sup>0/7</sup>-36<sup>6/7</sup> weeks
- Higher morbidity and mortality rates than infants ≥37 weeks) due to their relative physiologic and metabolic immaturity
- Challenging for parents since they may "look" like a term infant (same size and wt.)
- Often require more than "routine neonatal care"



### Defining "Late Preterm"



Late Preterm: 34 <sup>0/7</sup> through 36<sup>6/7</sup>



### Factors Contributing to Late Preterm Births

- Advanced maternal age Over 69% of late preterm infants are born to mothers < 20 years and ≥ 40 years</li>
- Assisted reproductive technologies independent risk factor for prematurity
- Pregnancy interval of < 12 months increases risk > 4X
- Previous preterm delivery increases risk >7X
- Multi-fetal pregnancies 5X more likely to be LPT
- Increased cesarean rates
- Maternal Co-morbidities
  - Obesity
  - Diabetes
  - Asthma
  - Hypertension
  - Pre-eclampsia

*Clinics Perinatology* 2006; 33 (4): 751-63; *Neoreviews* 2009; 10(6): e287-94; *Neoreviews* 2009;10 (6): e295-302; AJOG 2006; 195 (6):1557-63; *Clinics Perinatology* 2008; 121(2):309-23.



# Late Preterm Infants and Readmission

- Late preterm infants are up to 3 times more likely to be readmitted than term infants
  - Hyperbilirubinemia
  - Sepsis evaluation
  - Feeding difficulties
- Overall readmission rate progressively increasing as gestational age decreases from 40 weeks



McLaurin K, et al. Pediatrics. 2009;123(2):653-659. Raju T, et al. Pediatrics. 2006;118(3):1207-1214. Engle W, et al. Pediatrics. 2007;120(6):1390-1401. Escobar G, et al. Arch Dis Child. 2005;90:125 -131. Tomashek K, et al. Semin Perinatol. 2006;30(2):61-68. Escobar G, et al. Semin Perinatol. 2006;30(1):28-33.

### **Clinical Risk Factors**

- Infants born at 34 weeks gestation had 20X the risk for morbidity compared with the infants born at 40 weeks' gestation
- Those born at 35 and 36 weeks' gestation had 10X and 5X the risk for morbidity
  - Mortality
  - Hypothermia/temperature instability
  - Hypoglycemia
  - Feeding difficulties
  - Respiratory
  - Hyperbilirubinemia
  - Long term neurologic issues



*OB&Gyn 2008; 111(1): 35-41; Pediatrics. 2008;121(2):e223-32; NeoReviews.***2009;10:e280-e286;** *NeoReviews.***2009;10:e280-e286.** 

### **NICU Admission and LOS**

- Almost 50% of infants born at 34 weeks gestation receive neonatal intensive care

   Conflicting results as protective for readmission
- Length of hospital stay was noted to be significantly longer for late preterm infants when compared to term births
  - Average LOS being six days longer for infants born late preterm (8.8 vs. 2.2 days) when compared to term infants



Hosp Pediatrics 2014; 4: 298-304; Am J Respir Crit Care Med 2007; 164(7):1154-60. Pediatrics 2009; 123(2):653-59; Am J OB and Gyn 2009; 200(5):e30-33; Am J Perinatol 2010; 27(7):537-42.

### **Breastfeeding Management**

#### Vulnerabilities

- 1. Hypothermia
- 2. Hypoglycemia
- 3. Respiratory Instability
- 4. Immature state regulation
- 5. Hypotonia and Immature Feeding Skills
- 6. Insufficient milk (delayed lactogenesis)
- 7. Hyperbilirubinemia



# Lactation and Breastfeeding Support

- Early breastfeeding support for this population finding that almost 90% of those infants admitted for hyperbilirubinemia are breastfed
- Feeding problems are most common reason for admission to the NICU and delay in hospital discharges



Semin Perinatol. 2006;30(2):54-60; Clinics Perinatol 2009; 48(4):383-88.

# Hypothermia

- Temperature regulation in late preterm infants is compromised by immature hypothalamic function
- Larger body surface area to weight rations and limited stores of white fat for insulation
- Limited stores of brown fat that is metabolized to generate heat
- Lower levels of hormones needed for brown fat metabolism



# Hypoglycemia

- Incidence is inversely correlated to gestational age
- Highest risk in first 12-24 hours
- Immature hepatic gluconeogenesis and limited glucose reserves



# **Respiratory Instability**

• Requires specialized care and prolonged hospital stay Demographics: Neonatal

Late preterm 34-36 weeks Term 37-40 weeks

N (%) or MEAN (SD) N (%) or MEAN (SD)

Total infants N	19,334	165,993
Gestational age (mean, sd)	35.6 (0.8)	39.0 (1.0)
Birth weight (mean, sd)	2612.9 (483.7)	3334.4 (452.4)
$SGA < 10^{th}$ percentile	3910 (20.2)	18155 (10.9)
Apgar 5 min<7	541 (2.8)	1318 (0.8)
Resuscitation in DR	5412 (28.0)	36478 (22.0)
Gender		
Female	9165 (47.6)	81416 (49.1)
Male	10081 (52.4)	84327 (50.9)
Anomalous infants	1933 (10.0)	9866 (5.9)

<sup>\*</sup>P-value < 0.001 using chi square and students' t-test as appropriate



Hubbard, J. et al Respiratory Morbidity in Late Preterm Births. JAMA. 2010 Jul 28; 304(4): 419–425.doi: 10.1001/jama.2010.1015

#### **Immature State Regulation**

- State regulation is the development of integrated and coordinated patterns of sleep-wake states
- Develops as the brain develops
- Development of sleep in LPT preterm infants is often disturbed by caregiving, medical interventions, and other environmental factors



### **Hypotonia & Immature Feeding Skills**

- LPT is more prone to positional apnea
- Wide range of sucking patterns, frequency, and intensity
  - May tire quickly
  - May lack strength for appropriate sucking pressure (60 mm Hg)
  - May drop nipple between sucking burst and be unable to sustain nutritive sucking
    - 15% to 60% of time spent sucking



# Hyperbilirubinemia

- Late preterm infants being 2-5X as likely to have significantly elevated bilirubin concentrations compared to term infants
  - Increased bilirubin production
  - Decreased bilirubin clearance
- Incidence of kernicterus has been rising over the last decade, with increased and overrepresentation of late preterm infants



J Perinatol 2009; 29(S2):S12-27; Ped Clinics NA 2009; 10(6):e295-302; Clin Perinatol 2006;33:839-52

# Hyperbilirubinemia

- Data from the Pilot Kernicterus Registry (1992-2003)
  - The greatest risk for kernicterus
    - The exclusively breastfed "large" LPT infant
  - Hospital admission within 7 days post birth
  - Present with severe jaundice and inadequate intake
  - Most parents had contacted their primary care providers with concerns about jaundice, poor feeding, and excessive sleepiness and had been told these were normal behaviors



Slide from MOD Presentation by Wahib Mena, M.D. and Glenda Dickerson, MS, RN, IBCLC

# Hyperbilirubinemia

- Further increased by feeding problems in the late preterm infant
  - Related to an immature suck and swallow reflex leading to difficulties with the proper latching for breastfeeding as well as insufficient intake in those infants who are feeding by breast or bottle



Curr Prob Ped Adol Health Care 2010; 40(9):218-33; Ped Clinic NA 2009; 56(3):565-77; Newborn Nursing Rev 2007; 7(2):91-4; J Midwifery Womens Health 2007:52(6):579-87.

# In Summary

- LPT infants are not full term
- Be proactive
  - Screen and monitor for comorbidities
- Educate staff and parents

PLEASE Remember I'm a LPT infant





Tell us about caring for LPT infants at your hospital....

- Click on the raised hand icon on the right of your screen OR type into the chat box.
- Are you facing challenges caring for this population?



# Click on the raised hand icon on the right of your screen OR type into the chat box.







### Resources

CDC Home



Centers for Disease Control and Prevention

CDC 24/7: Saving Lives. Protecting People.™

#### A-Z Index A B C D E F G H I J K L M N O P Q R S T U V W X Y Z #

#### Overweight and Obesity

_	Overweight and Obesity	Overweight and Obesity > Strategies to Combat Obesity > Take Action for My Community
1.72.8	Strategies to Combat Obesity	
Tal	Take Action for Me	
	Take Action for My Family	Healthy Hospital Environments     Healthy Hospital Practice to Practice Series     Healthy Hospital Toolkit
	Take Action for My Community	(P2P)
	Strategies and Solutions	Hospitals are employers and providers of health care and serve more than 6.3 million employees and 481 million patients each year. Hospitals reach a large population of
	Child Care and Early Education	employees, patients and visitors and can have an impact on neighboring communities. This makes them an
	Healthy Hospital Environments	<ul> <li>important setting for obesity prevention efforts.</li> <li>Hospitals can create policies and environments to encourage healthier food and beverage choices, increase physical activity, and support breastfeeding/lactation.</li> <li>CDC's Division of Nutrition, Physical Activity, and Obesity (DNPAO) promotes impr hospital environments with partners across the country to ensure that the healthic easier choice. DNPAO has developed tools to assist hospitals in conducting food, b physical activity environment assessments for prioritizing and implementing change</li> </ul>
	Let's Move Salad Bars to School	
	Healthy Food Service Guidelines	
	Adult Overweight and Dbesity	



esity (DNPAO) promotes improvements in try to ensure that the healthier choice is the nospitals in conducting food, beverage, and tizing and implementing change.

#### http://www.cdc.gov/obesity/strategies/healthy-hospital-env.html



### Resources

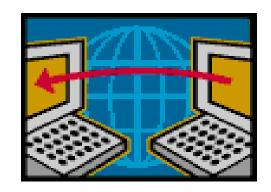




http://www.odh.ohio.gov/odhprograms/cfhs/ofs/Ohio%20First%20Ste ps%20for%20Healthy%20Babies.aspx

### For more information about OPQC

- http://
  - OPQC web site: https://opqc.net
    - OPQC email: info@opqc.net
      - Twitter account: @OhioPQC
      - OPQC Online Newsletter
- Raj Narang, MBA
- Senior Project Specialist
  - opqc@cchmc.org





Cole Jackson

# **EVALUATION AND WRAP UP**



### OPQC It takes a village...













Ohio Department of Medicaid

John R. Kasich, Governor John B. McCarthy, Director









Saving, protecting and enhancing children's lives





### Part 2 Human Milk Webinars

June 18<sup>th</sup> at 12:00pm June 29<sup>th</sup> at 12:00pm

Please be on the lookout for the email invite. We look forward to speaking with you again next month.



### OPQC and Your Hospital: Working together to improve outcomes for women and newborns in Ohio



